

Model:

WS RETROFIT FOR TSW-1060 BLACK/WHITE

060 Family:

WALL-SMART

DWG NO.

10-04-756-SPC

REVISION B

DATE 8/DEC./2017



Model No.: 10-01-756-BL/-WH

PRODUCT SPEC.

Make Your Wall Smart

"WS RETROFIT FOR TSW-1060 BLACK\WHITE" - Product description:

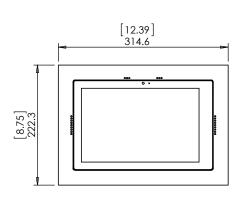
The "WS RETROFIT FOR TSW-1060 BLACK\WHITE" is an adapter for in-wall nearly flush retrofit installation of a TSW-1060 touch screen. The "WS RETROFIT FOR TSW-1060 BLACK\WHITE" firmly mounts the TSW-1060 touch screen while allowing easy insertion, removal and operation.

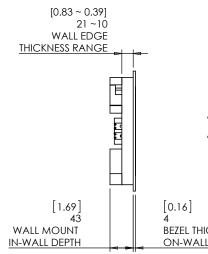
Key features and benefits:

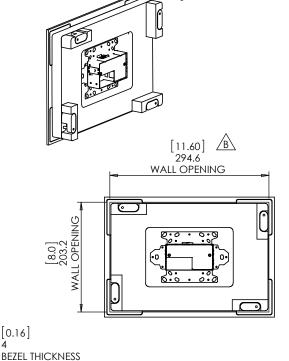
- Nearly flush with the wall (4mm [0.16"] thick on-wall bezel).
- Wall mount may be mounted in any orientation.
- Allows easy insertion and removal of the touch screen.
- Bezel attaches magnetically to the retrofit wall mount base.
- The bezel is supplied painted black (-BL), white (-WH) or unpainted (-WO)
- The bezel is supplied, by default, with speaker and mic grills.
- Designed for the use with TSW-1060 touch screen (by Crestron Electronics, Inc. ©) (touch panel is not included).
- Adapter kit contains:
 - 1. (X1) Wall mount base;
 - 2. (X1) Bezel;


Key properties:

- Dimensions: (W/H/D): 314.6mm (12.39")/ 222.3mm (8.75")/ 47mm (1.85")
- Weight: 2.8Kg, 6.16lbs.
- Material: Moisture resistant MDF









Model:

WS RETROFIT FOR TSW-1060 **BLACK/WHITE**

Family: **WALL-SMART**

DWG NO. 10-04-756-SPC

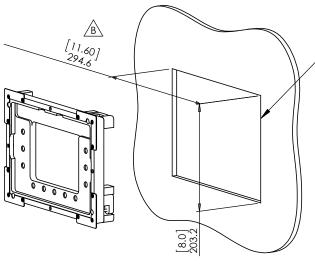
PRODUCT SPEC.

REVISION

DATE 8/DEC./2017

0

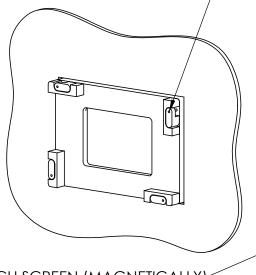




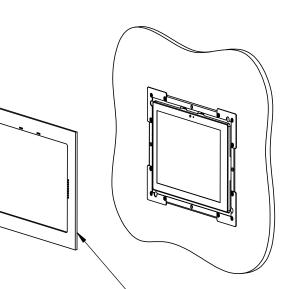
- 1. CUT OPENING BOARD THICKNESS 10mm [0.39"] UP TO 21mm [0.83"] (FOR BOARDS UP TO 32mm [1.25"] THICK, REINSTALL CAM LATCHES UPSIDE DOWN.
- 2. ROUTE NECESSARY CABLES



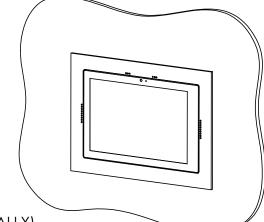
4. GENTLY SCREW CLOCKWISE 4 RETENTION SCREWS UNTIL CAM LATCHES RETAIN THE UNIT.



5. ATTACH TOUCH SCREEN (MAGNETICALLY)



6. ATTACH BEZEL (MAGNETICALLY)



by Wall-Smart Ltd. www.wall-smart.com

UNLESS OTHERWISE SPECIFIED: DIMENSIONS ARE IN MILLIMETERS

INFORMATION CONTAINED HEREIN IS PROPRIETARY AND MAY NOT BE USED, REPRODUCED OR COPIED WITHOUT WRITTEN CONSENT OF WALL-SMART.

SHEET 2/2