

Model:

WS FOR T&J JC1403 LWH 3GANG

Family: **WALL-SMART**

DWG NO. 10-04-731-SPC

PRODUCT SPEC

REVISION

DATE 05/May/2017



Make Your Wall Smart

"WS FOR T&J JC1403 LWH 3GANG" - Product description:

Model No.: 10-01-731

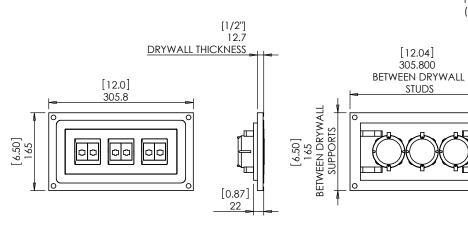
The "WS FOR T&J JC1403 LWH 3GANG" is an adapter for in-wall flush installation of T&J JC1403 LWH 3 gang faceplate and equipment. The "WS FOR T&J JC1403 LWH 3GANG" securely mounts the faceplate and equipment while allowing easy access, insertion and operation.

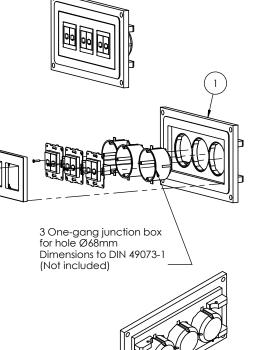
Key features and benefits:

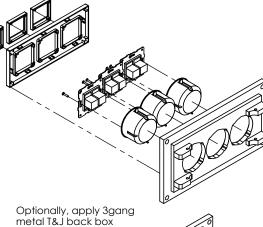
- Flush with the wall.
- Paintable with the wall paint in any color and texture.
- Allows easy insertion and removal of the faceplate and equipment.
- The adapter is supplied unpainted (To be painted after installation as part of the wall).
- Designed to be installed in 1/2" drywall. Installation of the Wall-Smart adapter is straight-forward. Installation process is similar to drywall construction procedures. Before installation, read Wall-Smart installation instruction 10-04-00101-INS in http://www.wallsmart.com/faq
- For installation in concrete/block wall use a Wall-Smart concrete adapter P/N TBD (sold separately) according installation instruction 10-04-00103-INS in http://www.wall-smart.com/fag
- Designed for the use with T&J JC1403 LWH 3GANG (faceplate and equipment are not included).
- Adapter kit contains:
 - 1. Wall adapter;
 - 2. (x4) ST3.5 x16 screws

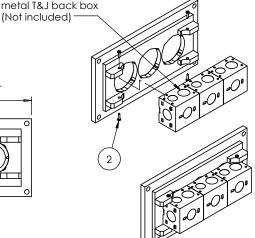
Key properties:

- Dimensions (W/H/D): 305.8mm (12")/ 165mm (6.5")/ 22mm (0.87")
- Power Supply: None (manual adapter).
- Weight: 0.25Kg, 0.55lbs.
- Material: Moisture resistant MDF
- To be installed in 1/2" drywall (for installation in 5/8" drywall use 1/8" shim pack P/N 10-01-067 (sold separately)).











UNI ESS OTHERWISE SPECIFIED DIMENSIONS ARE IN MILLIMETERS INFORMATION CONTAINED HEREIN IS PROPRIETARY AND MAY NOT BE USED, REPRODUCED OR COPIED WITHOUT WRITTEN CONSENT OF WALL-SMART.