

Model:

WS FOR TSD-2220 -RETROFIT BASE

Family:

WALL-SMART

DWG NO.

10-04-722-SPC

REVISION DATE 27/Feb./2017



Model No.: 10-01-722

PRODUCT SPEC

Make Your Wall Smart

"WS FOR TSD-2220 - RETROFIT BASE" - Product description:

The "WS FOR TSD-2220 - RETROFIT BASE" is an adapter for in-wall nearly flush retrofit installation of TSD-2220 touch screen (Base unit only, not including bezel).

The "WS FOR TSD-2220 - RETROFIT BASE" securely mounts the touch screen while allowing easy insertion, removal and operation.

Key features and benefits:

- Nearly flush with the wall (6mm [0.24"] thick on-wall bezel).
- Allows easy insertion and removal of the touch screen.
- Wall mount contains depth calibration screws.
- Designed for the use with TSD-2220 (by CRESTRON) (touch screen is not included).
- Adapter kit contains:
 - 1. (X1) Wall adapter;
 - 2. (X1) Screen adapter
 - 3. (X4) M4x10 screws
 - 4. (X4) M4 flat washer
 - 5. (X6) Retention latches
 - 6. (X6) M4x25 CS screws
- Order bezel separately:

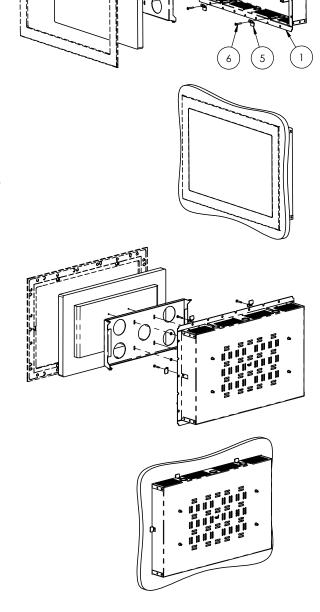
p/n 10-01-723 WS FOR TSD-2220 - RETROFIT BEZEL WHITE

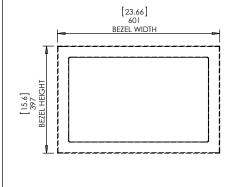
p/n 10-01-724 WS FOR TSD-2220 - RETROFIT BEZEL BLACK

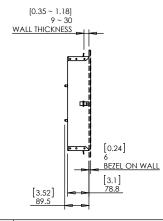
p/n 10-01-725 WS FOR TSD-2220 - RETROFIT BEZEL WO.PAINT

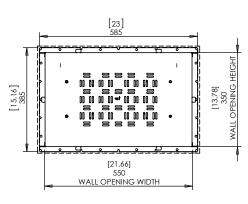
Key properties:

- Dimensions: (W/H/D): 585mm (23")/ 385mm (15.16") / 89.5mm (3.52")
- Weight: 4.2Kg (9.2lbs).
- Material: Zinc plated carbon steel









UNLESS OTHERWISE SPECIFIED DIMENSIONS ARE IN MILLIMETERS INFORMATION CONTAINED HEREIN IS PROPRIETARY AND MAY NOT BE USED, REPRODUCED OR COPIED WITHOUT WRITTEN CONSENT OF WALL-SMART **©**



Model: WS F

Model No.: 10-01-722

WS FOR TSD-2220 - RETROFIT BASE

ROFIT BASE

Family: WALL-SMART

DWG NO. 10-04-722-SPC

PRODUCT SPEC.

REVISION A

DATE 27/Feb./2017



