

Model:

WS FOR CONTROL4 T3 10" - SOLID SURFACE

- BLACK / WHITE (-BL / -WH)

Family: **WALL-SMART** 

DWG NO. 10-04-700-SPC

C4-NWB57C-P

C4-WALL10-

**BACK UNIT** 

**BACK BOX** 

PRODUCT SPEC.

REVISION DATE 10/Oct./2017

DEPTH CALIBRATION SCREWS

C4-WALL 10-

ORDER BACK BOX SEPARATELY-

CREEN

FROM CONTROL 4

Attach 4 foam pads in the marked circles on the back wall. (Foam pads supplied by Control4 with the 10" touch screen

Control4 P/N 180-00035-A).

screen according Control4
"Installation Tips" 200-00420-A

Optionally, The foam pads may be attached to the back of the



## **Make Your Wall Smart**

## "WS FOR CONTROL4 T3 10" - SOLID SURFACE" - Product description:

Model No.: 10-01-700

The "WS FOR CONTROL4 T3 10" - SOLID SURFACE" is an adapter for in-wall flush installation of a C4-WALL10- touch screen in solid board walls.

The "WS FOR CONTROL4 T3 10" - SOLID SURFACE" securely mounts the touch screen while allowing easy access, insertion and removal.

## **Key features and benefits:**

- Flush with the wall.
- Allows easy insertion and removal of the touch screen.
- Designed to be installed in 6.1 ~ 34mm (0.24" ~ 1.34") thick solid boards.
- Installation adapter contains depth adjustment mechanism.
- Installation kit contain:

X1 installation adapter (item #1)

X1 Bezel (item #2)

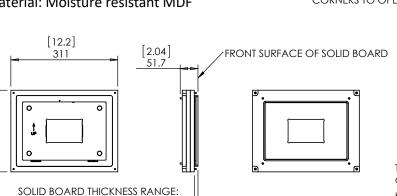
X1 routing template (item #3)

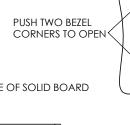
X4 ST3x40 screws (item #4)

- The bezel is supplied painted black (-BL) or white (-WH) according part number suffix ordered. The bezel may be custom ordered without paint (-WO)
- Designed for C4-WALL10- touch screen (by Control4) (Touch screen not included).

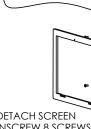
## **Key properties:**

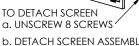
- Dimensions (W/H/D): 311mm (12.2")/ 237.6mm (9.35")/ 51.7mm (2.04")
- Power Supply: None (manual adapter).
- Weight: 1.1Kg, 3.3lbs.
- Material: Moisture resistant MDF





FOR INSTALLATION IN BOARDS 9.1mm TO 25.1mm THICK USE ROUTING TEMPLATE AS INSTALLATION SPACER





c. APPLY Control4 DETACHING TOOL

by Wall-Smart Ltd. www.wall-smart.com

UNI ESS OTHERWISE SPECIFIED DIMENSIONS ARE IN MILLIMETERS

6.1 ~ 22.5 [0.24"~0.88"] WITH SPACER 17.6 ~ 34 [0.7"~1.34"] WITHOUT SPACER

INFORMATION CONTAINED HEREIN IS PROPRIETARY AND MAY NOT BE USED, REPRODUCED OR COPIED WITHOUT WRITTEN CONSENT OF WALL-SMART.

SHEET 1/2

ROUTING TEMPLATE

Phone: (201) 205-2056 / info@wall-smart.com



	4	(0.151)
		,
[ +0.012 ] [ 8.142 -0.004 ] +0.3 206.8 -0.1		
206.8 -0.1		
WS FOR CONTROL4 T3 10" - SOLID SURFACE - BLACK / WHITE (-BL / -WH)		
ROUTING TEMPLATE SCALE 1:1		
	[11.031 +0.012]   11.031 -0.004   +0.3   280.2 -0.1	
DOWNLOAD THE FOLLOWING LINK FOR COMPLETE TEMPLATE IN DXF FORMAT:		
http://www.wall-smart.com/uploads/2/4/1/6/24165207/10-04-700-template.dxf		
	V	