

Model:

WS NC For Basalte Socket 3 Gang satin white Family:

WALL-SMART

DWG NO. 10-04-282-SPC

PRODUCT SPEC.

DATE 27/Mar /2018

REVISION



Make Your Wall Smart

WS NC For Basalte Socket 3 Gang satin white - Product description:

Model No.: 10-01-282

The "WS NC For Basalte Socket 3 Gang satin white" is an adapter for in-wall flush installation of a Basalte 3 gang satin white faceplate.

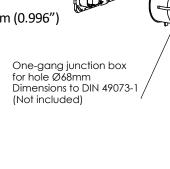
The "WS NC For Basalte Socket 3 Gang satin white" securely mounts the faceplate while allowing easy access, insertion and removal.

Key features and benefits:

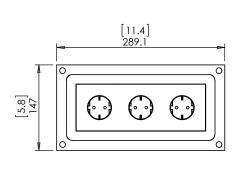
- Flush with the wall.
- Paintable with the wall paint in any color and texture.
- Allows easy insertion and removal.
- The adapter is supplied unpainted (To be painted after installation as part of the wall).
- Designed to be installed in ½" drywall. Installation of the Wall-Smart adapter is straight-forward. Installation process is similar to drywall construction procedures.
 Before installation, read Wall-Smart installation instruction 10-04-00101-INS in http://www.wall-smart.com/faq
- For installation in concrete/block wall use "WS CONCRETE ADAPTOR 149x291"
 P/N 10-01-372 (sold separately) according installation instruction 10-04-00103-INS in http://www.wall-smart.com/faq
- Designed for Basalte 3gang satin white faceplate (faceplate, socket and back box are not included).
- Adapter kit contains X1 Wall adapter

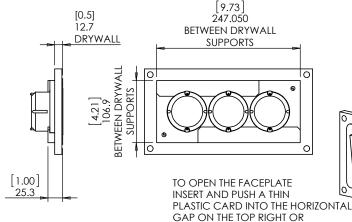
Key properties:

- Dimensions (W/H/D): 289.1mm (11.4")/ 147mm (5.8")/ 25.3mm (0.996")
- Power Supply: None (manual adapter).
- Weight: 0.4Kg, 0.88lbs.
- Material: Chemically treated, Moisture resistant MDF



ON THE BOTTOM LEFT CORNERS





by Wall-Smart www.wall-smart.com UNLESS OTHERWISE SPECIFIED: DIMENSIONS ARE IN MILLIMETERS INFORMATION CONTAINED HEREIN IS PROPRIETARY AND MAY NOT BE USED, REPRODUCED OR COPIED WITHOUT WRITTEN CONSENT OF WALL-SMART.

SHEET 1/1

Phone: (201) 205-2056 / info@wall-smart.com