

Model: WS IN-WALL MOUNT FOR SONOS BEAM US&UK BLACK/WHITE

PRODUCT SPEC.

WALL-SMART

085-4-347-U-SPC

Family:

DWG NO.

REVISION

DATE 16/FEB/2022



Make Your Wall Smart

"WS IN-WALL MOUNT FOR SONOS BEAM" - Product description:

The "WS IN-WALL MOUNT FOR SONOS BEAM" is an adapter for in-wall nearly flush installation of a SONOS Beam sound bar.

Model No.: 085-1-347-UBL/UWH

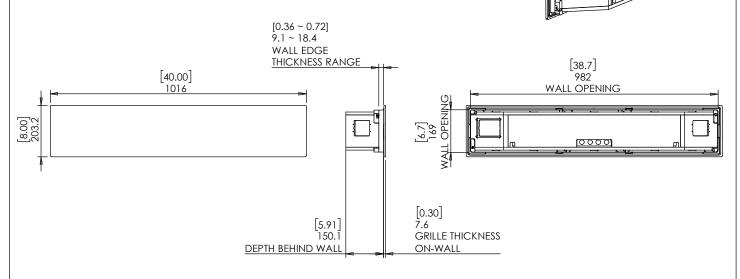
The "WS IN-WALL MOUNT FOR SONOS BEAM" conceals the sound bar while allowing easy access, removal and operation.

Key features and benefits:

- Nearly flush with the wall (7.6mm [0.3"] thick on-wall grille).
- Allows easy insertion and removal of the sound bar.
- Wall adapter includes knockouts to install US or UK backboxes and receptacles (See page 4 for backbox installation instructions) (to install an European backbox use 085-1-347-EBL/EWH "WS IN-WALL MOUNT FOR SONOS BEAM EU&IL BLACK/WHITE")
- Wall adapter is designed for the use with the following backboxes:
 - UK BS4662 2 Gang (or equivalent)
 - O US HUBBELL Racobox 420 (or equivalent)
- Wall adapter is designed for High Fidelity audio output
- Grille is supplied white (UWH) or black (UBL)
- Grille is made with high quality acoustic and IR transparent fabric
- Grille attaches magnetically to the wall mount base
- Wall Board thickness may be 9.1mm[0.36"] up to 18.4mm[0.72"]
- Designed for the use with Beam sound bar (by SONOS)(not included)
- Wall adapter is supplied unassembled (See page 3 for instructions)
- See page 2 for package content

Key properties:

- Dimensions: (W/H/D): 1016mm (40")/203.2mm (8")/ 157.7mm (6.21")
- Weight: 4.3Kg, 9.5lbs.
- Material: Moisture resistant MDF (compliant with TSCA Title VI)





UNLESS OTHERWISE SPECIFIED: DIMENSIONS ARE IN MILLIMETERS INFORMATION CONTAINED HEREIN IS PROPRIETARY AND MAY NOT BE USED REPRODUCED OR COPIED WITHOUT WRITTEN CONSENT OF WALL-SMART.



Model:

WS IN-WALL MOUNT FOR SONOS BEAM US&UK BLACK/WHITE

085-1-347-UBL/UWH

Family: **WALL-SMART**

DWG NO. 085-4-347-U-SPC

PRODUCT SPEC.

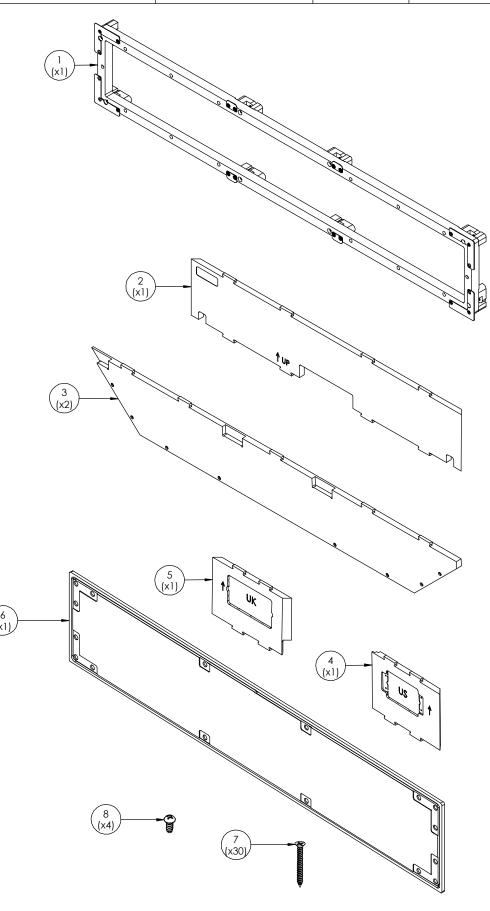
DATE 16/FEB/2022

REVISION



Adapter kit contains:

- 1. Front frame (X1)
- 2. Back wall (X1)
- 3. Top/Bottom wall (X2)
- 4. Side wall US (X1)
- 5. Side wall Uk (X1)
- 6. Grille (X1)
- 7. ST3x25 screws (X30)
- 8. KA3.5x8 screws (x4)





Model: WS IN-WALL MOUNT FOR SONOS BEAM US&UK BLACK/WHITE

Model No.: 085-1-347-UBL/UWH

Family: **WALL-SMART**

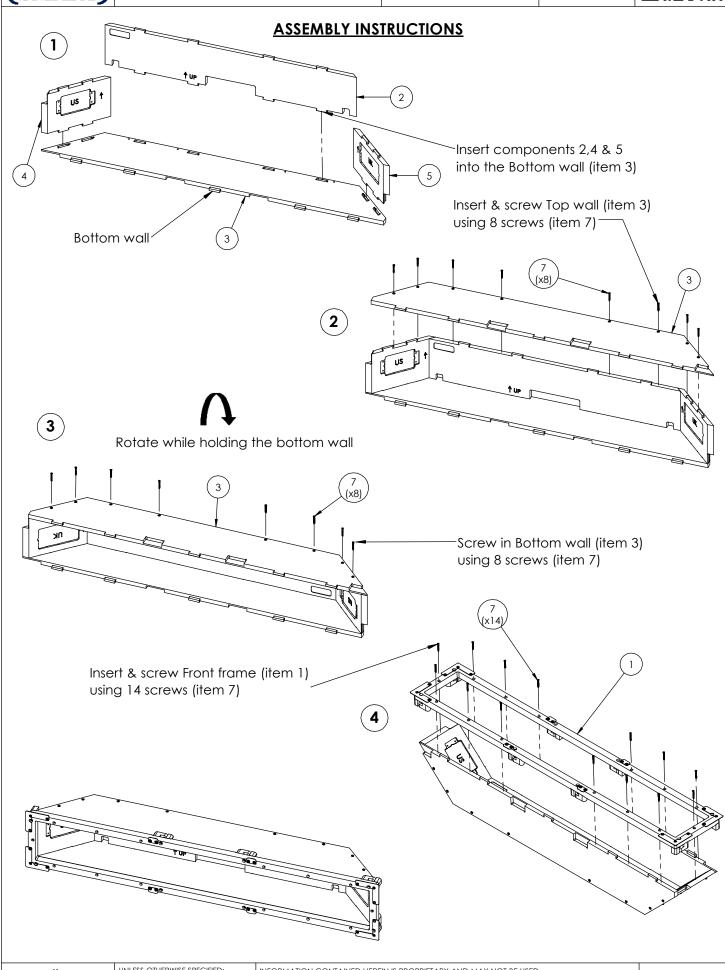
DWG NO. 085-4-347-U-SPC



REVISION

DATE 16/FEB/2022







Model:

WS IN-WALL MOUNT FOR SONOS BEAM US&UK BLACK/WHITE

Model No.: 085-1-347-UBL/UWH

Family: **WALL-SMART**

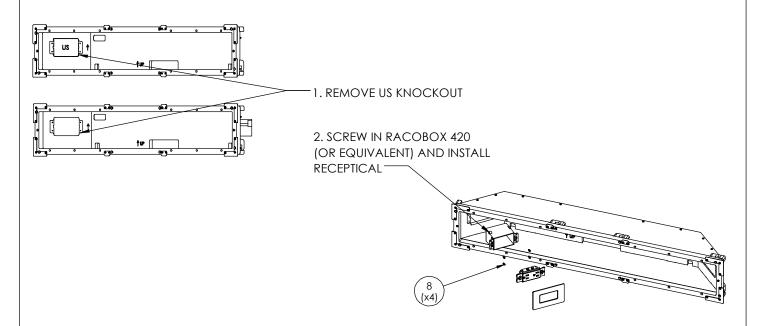
DWG NO. 085-4-347-U-SPC

PRODUCT SPEC.

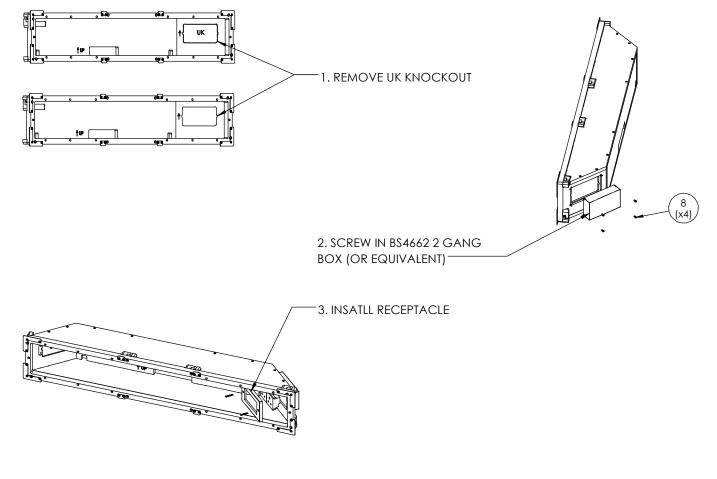
REVISION DATE 16/FEB/2022



US BACKBOX AND RECEPTACLE INSTALLATION




UK BACKBOX AND RECEPTACLE INSTALLATION



by Wall-Smart Ltd. www.wall-smart.com

UNLESS OTHERWISE SPECIFIED: DIMENSIONS ARE IN MILLIMETERS

INFORMATION CONTAINED HEREIN IS PROPRIETARY AND MAY NOT BE USED, REPRODUCED OR COPIED WITHOUT WRITTEN CONSENT OF WALL-SMART.



Model: WS IN-WALL MOUNT FOR SONOS BEAM US&UK BLACK/WHITE

Family: **WALL-SMART**

DWG NO. 085-4-347-U-SPC

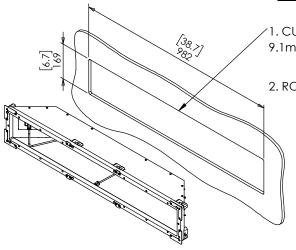


REVISION

DATE 16/FEB/2022





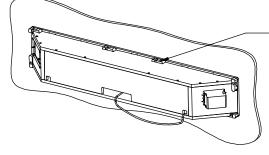


1. CUT OPENING (BOARD THICKNESS 9.1mm [0.36"] UP TO 18.4mm [0.72"])

2. ROUTE SOUND BAR ELECTRIC CORD



- 3. ROUTE SOUND BAR MEDIA CABLES
- 4. INSERT WALL SMART® WALL MOUNT BASE
- 5. GENTLY SCREW CLOCKWISE 8 RETENTION SCREWS UNTIL DOG EARS RETAIN THE UNIT



6. CONNECT SOUND BAR AND PLACE IT IN THE WALL MOUNT



