

Model: WS RETROFIT Uni-INwall L

WALL-SMART

DWG NO.

PRODUCT SPEC

Family:

083-4-967-SPC

REVISION

DATE 3/JAN/2024



Model No.:

083-1-967

Make Your Wall Smart

"WS RETROFIT Uni-INwall L" - Product description:

The "WS RETROFIT Uni-INwall L" is an adapter for in-wall nearly flush installation of devices measuring up to 410X335X84mm in size.

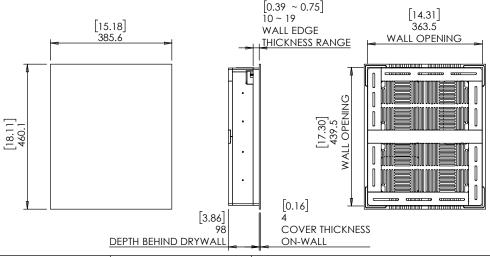
The "WS RETROFIT Uni-INwall L" firmly mounts the devices while allowing easy insertion, removal and operation.

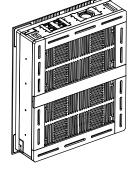
Key features and benefits:

- Nearly flush with the wall (4mm [0.16"] thick on-wall cover).
- Allows easy insertion and removal of the device.
- Cover attaches magnetically to the retrofit wall mount base.
- Cover is supplied painted white.
- Cover includes hidden ventilation grilles.
- Board thickness 10mm[0.39"] up to 19mm[0.75"].
- Designed for the use with devices measuring up to 410X335X84mm in size (not included).
- Allows installation of Hubbel-raco 420 switch box (or equivalent) (not
- Includes inner interchangeable side plates.
- Inner interchangeable side plates enable installation of:
 - Up to 4 keystone inserts (not included)
 - ½", ¾", 1" conduit connectors (not included)
- Adapter kit contains:
 - 1. Wall adapter (x1)
 - 2. Device adapter (x2)
 - 3. Cover (X1) (Items 4-10 see next page)

Key properties:

- Dimensions: (W/H/D): 386.2mm (15.20")/ 460.7mm (18.14")/ 102mm (4.02")
- Weight: 2.7Kg, 5.9lbs.
- Material: Moisture resistant MDF (compliant with TSCA Title VI)





by Wall-Smart Ltd.

UNLESS OTHERWISE SPECIFIED DIMENSIONS ARE IN MILLIMETERS INFORMATION CONTAINED HEREIN IS PROPRIETARY AND MAY NOT BE USED REPRODUCED OR COPIED WITHOUT WRITTEN CONSENT OF WALL-SMART.

SHEET 1/4



Model: WS RETROFIT Uni-INwall L

083-1-967

Model No.:

Family: WA

WALL-SMART

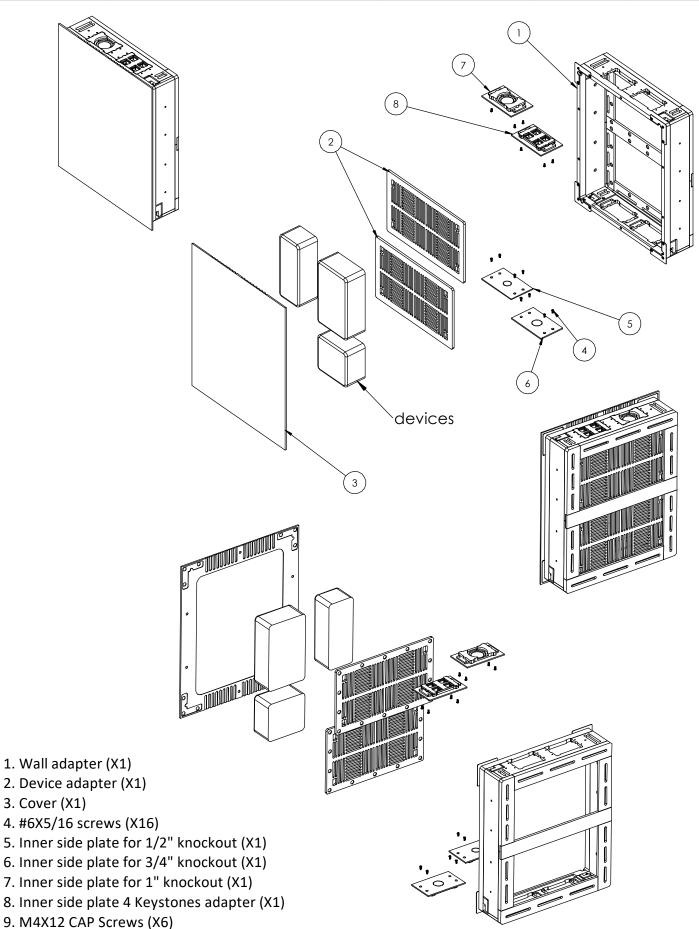
DWG NO. 083-4-967-SPC

PRODUCT SPEC.


revision a

DATE 3/JAN/2024





10. M4 nuts (X6)



Model: WS RETROFIT Uni-INwall L

083-1-967

Family: WALL-SMART

DWG NO. 083-4-967-SPC

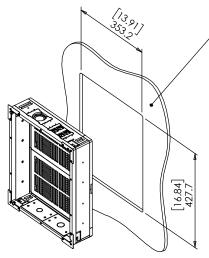
PRODUCT SPEC.

3. INSERT WALL MOUNT BASE

REVISION A

DATE 3/JAN/2024





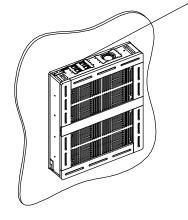
CUT OPENING - Board thickness: 10mm[0.39"] up to 19mm[0.75"].

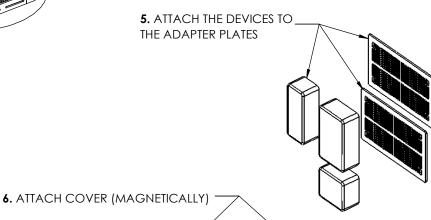
2. ROUTE NECESSARY CABLES

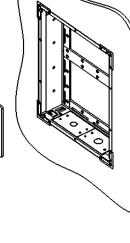


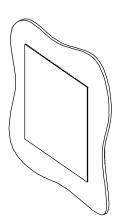
4. GENTLY SCREW CLOCKWISE 4 - RETENTION SCREWS UNTIL DOG - EARS RETAIN THE UNIT.

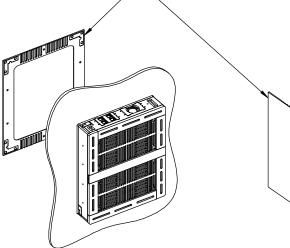
OPTIONALLY, RETAIN THE MOUNT USING DRYWALL SCREWS THREW THE SCREW HOLES ON THE SIDE WALLS.

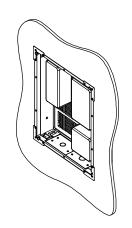















Model: WS RETROFIT Uni-INwall L

083-1-967

Family: WALL-SMART

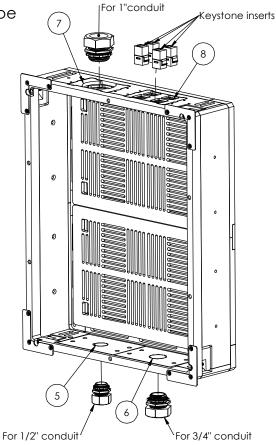
DWG NO. 083-4-967-SPC

PRODUCT SPEC.

REVISION A

DATE 3/JAN/2024

Inner side plates are interchangeable and may be swapped places within themselves.



INSTALLTION OF HUBBEL-RACO 420 SWITCH BOX (OR EQUIVALENT) AND RECEPTACLE

To inatall back box & receptacle, remove one of the inner side plates and assemble the back box using the 4 screws removed from the side plate.

