

083-1-963

Family:

Wall-Smart

DWG NO.

PRODUCT SPEC.

083-4-963-SPC

REVISION

DATE 30/JULY/2023

Make Your Wall Smart

"WS RETROFIT Uni-INwall S" - Product description:

Model No.:

The "WS RETROFIT Uni-INwall S" is an adapter for in-wall nearly flush installation of devices measuring up to 224X224X84mm in size.

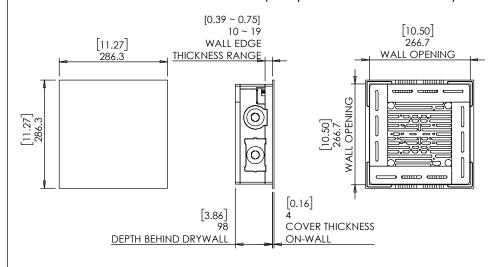
The "WS RETROFIT Uni-IN wall S" firmly mounts the device while allowing easy insertion, removal and operation.

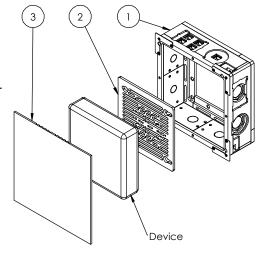
Key features and benefits:

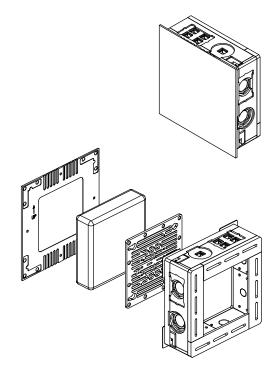
- Nearly flush with the wall (4mm [0.16"] thick on-wall cover).
- Allows easy insertion and removal of the device.
- Cover attaches magnetically to the retrofit wall mount base.
- Cover is supplied painted white.
- Cover includes hidden ventilation grilles.
- Board thickness 10mm[0.39"] up to 19mm[0.75"].
- Designed for the use with devices measuring up to 224X224X84mm in size (not included).
- Allows installation of Hubbel-raco 420 switch box (or equivalent) (not included).
- Includes inner interchangeable side plates.
- Inner interchangeable side plates enable installation of:
 - Up to 5 keystone inserts (not included)
 - ½", ¾" &1" conduit knockouts (2 of each)
- Adapter kit contains:
 - 1. Wall adapter (x1)
 - 2. Device adapter (x1)
 - 3. Cover (X1) (Items 4-16 see next page)

Key properties:

- Dimensions: (W/H/D): 286.3mm (11.27")/ 286.3mm (11.27")/ 102mm (4.02")
- Weight: 1.8Kg, 4lbs.
- Material: Moisture resistant MDF (compliant with TSCA Title VI)









by Wall-Smart Ltd.

UNLESS OTHERWISE SPECIFIED: DIMENSIONS ARE IN MILLIMETERS INFORMATION CONTAINED HEREIN IS PROPRIETARY AND MAY NOT BE USED, REPRODUCED OR COPIED WITHOUT WRITTEN CONSENT OF WALL-SMART •



083-1-963

Model No.:

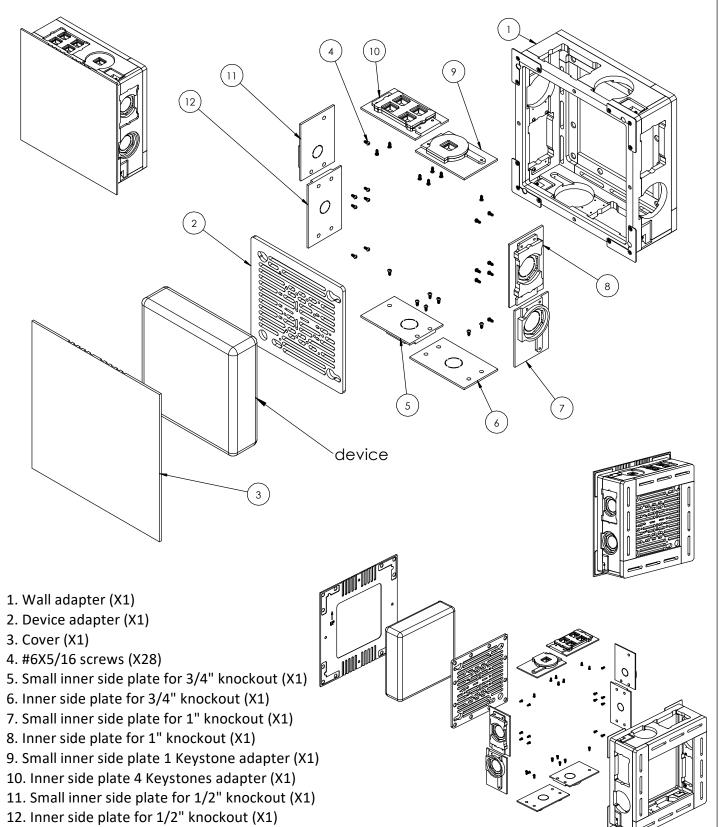
Family: **WALL-SMART**

DWG NO. 083-4-963-SPC

PRODUCT SPEC.

DATE 30/JULY/2023





16.	М3	nuts	(X5)

14. M4 nuts (X6)

13. M4X12 CAP Screws (X6)

15. M3X12 flat head (X5)

UNLESS OTHERWISE SPECIFIED: DIMENSIONS ARE IN MILLIMETERS

INFORMATION CONTAINED HEREIN IS PROPRIETARY AND MAY NOT BE USED, REPRODUCED OR COPIED WITHOUT WRITTEN CONSENT OF WALL-SMART.

by Wall-Smart Ltd. www.wall-smart.com

Phone: (201) 205-2056 / info@wall-smart.com



083-1-963

Family: WALL-SMART

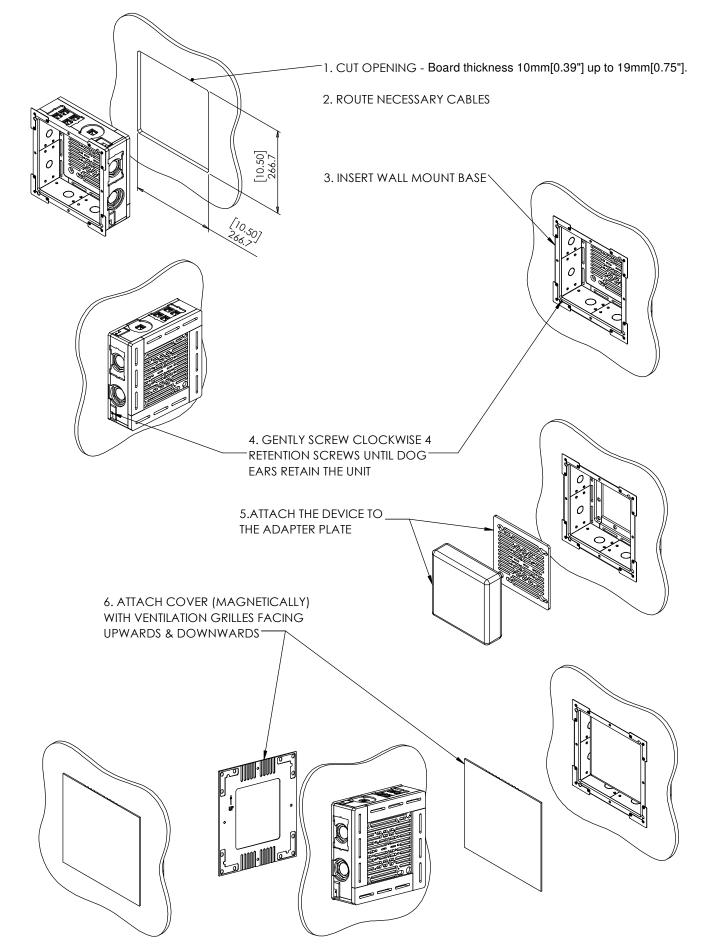
DWG NO. 083-4-963-SPC



REVISION A

DATE 30/JULY/2023







083-1-963

Family: **WALL-SMART**

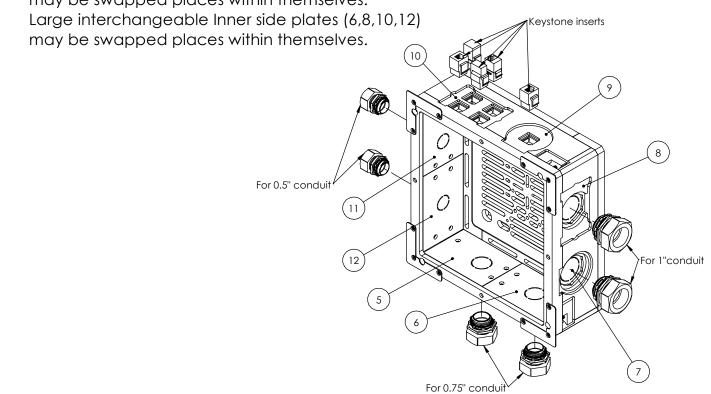
DWG NO. 083-4-963-SPC

PRODUCT SPEC.

DATE 30/JULY/2023

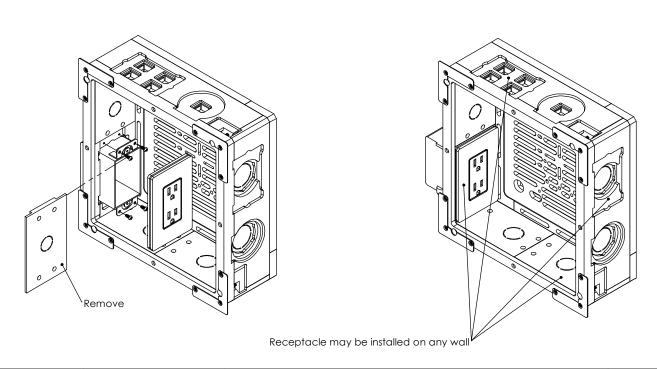
Small interchangeable Inner side plates (5,7,9,11) may be swapped places within themselves.

Model No.:



INSTALLTION OF HUBBEL-RACO 420 SWITCH BOX (OR EQUIVALENT) AND RECEPTACLE

To inatall back box & receptacle, remove one of the large inner side plates and assemble the back box using the 4 screws.



by Wall-Smart Ltd. www.wall-smart.com

UNLESS OTHERWISE SPECIFIED: DIMENSIONS ARE IN MILLIMETERS

INFORMATION CONTAINED HEREIN IS PROPRIETARY AND MAY NOT BE USED, REPRODUCED OR COPIED WITHOUT WRITTEN CONSENT OF WALL-SMART.

SHEET 4/4

Phone: (201) 205-2056 / info@wall-smart.com