

Model: WS NC FOR ACCESS POINT S

Family: WALL-SMART

DWG NO. 083-4-913-SPC

PRODUCT SPEC.

REVISION A

DATE 07/NOV./2022



Make Your Wall Smart

"WS NC FOR ACCESS POINT S" - Product description:

The "WS NC FOR ACCESS POINT S" is an adapter for in-wall flush installation for a variety of access points measuring up to 21X21X60cm in size.

Model No.: 083-1-913

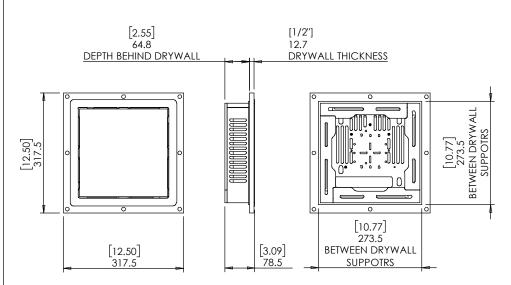
The "WS NC FOR ACCESS POINT S" firmly mounts the device allowing easy access, insertion and operation.

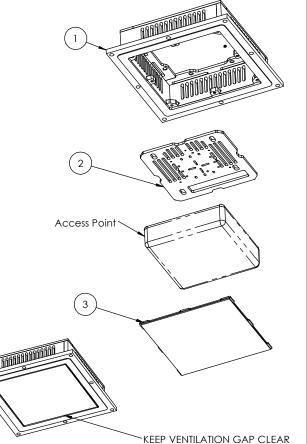
Key features and benefits:

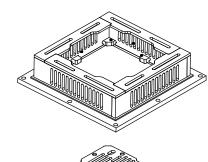
- Flush with the wall.
- Paintable with the wall paint in any color and texture.
- Allows easy insertion and removal of the device.
- The adapter is supplied unpainted (To be painted after installation as part of the wall).
- Designed to be installed in ½" drywall. Installation of the Wall-Smart adapter is straight-forward. Installation process is similar to drywall construction procedures. Before installation, read Wall-Smart installation instruction 10-04-00101-INS in http://www.wall-smart.com/faq
- Designed for a variety of access points measuring up to 21X21X60cm in size (AP not included).
- Adapter kit contains:
 - 1. Wall adapter (x1)
 - 2. Device adapter (x1)
 - 3. Faceplate (X1)
 - 4. M4X12 CAP Screws (X6)
 - 5. M4 nuts (X6)
 - 6. M3X12 flat head (X5)
 - 7. M3 nuts (X5)

Key properties:

- Dimensions (W/H/D): 317.5mm (12.5")/317.5mm (12.5")/78.5mm (3.09")
- Power Supply: None (manual adapter).
- Weight: 2.1Kg, 4.63lbs.
- Material: Moisture resistant MDF.
- To be installed in ½" drywall (for installation in 5/8" drywall use 1/8" shim pack P/N 10-01-067 (sold separately)).







FROM DRYWALL COMPOUND

