



Make Your Wall Smart

"WS RETROFIT FOR JOSH MICRO" - Product description:

The "WS RETROFIT FOR JOSH MICRO" is an adapter for in-wall nearly flush retrofit installation of the Josh Micro. The "WS RETROFIT FOR JOSH MICRO" firmly mounts the Josh Micro

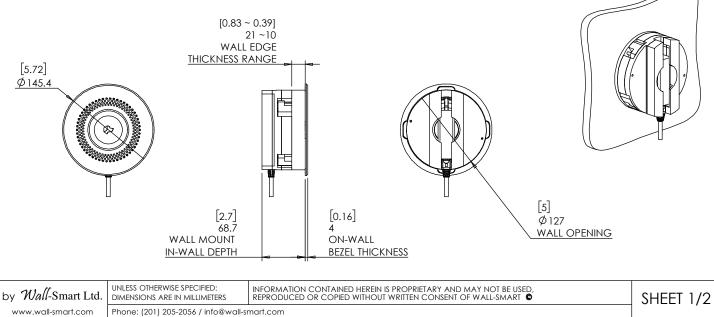
while allowing easy insertion, removal and operation.

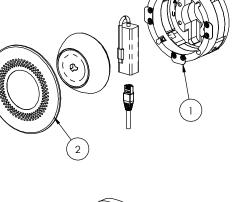
Key features and benefits:

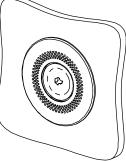
- Nearly flush with the wall (4mm [0.16"] thick on-wall bezel).
- Allows easy insertion and removal of the device.
- Bezel attaches magnetically to the retrofit wall mount • base.
- The bezel is supplied painted black (-BL), white (-WH) or unpainted (-WO).
- Designed for the use with Josh Micro (not included).
- Adapter kit contains:
 - 1. (X1) Wall mount base;
 - 2. (X1) Bezel;

Key properties:

- Dimensions: (Dia./H): ø145.4mm (5.72")/ 72.7mm (2.86")
- Weight: 0.6Kg, 1.32lbs.
- Material: Moisture resistant MDF (compliant with TSCA Title VI)









	Family: WALL-SMART
Model: WS RETROFIT FOR JOSH MIC	RO DWG NO. 065-4-596-SPC
Model No.: 065-1-596-BL/-WH/-WO	PRODUCT SPEC.
	. CUT OPENING - BOARD THICKNESS 10mm [0.39"] UP TO 21mm [0.83"] (FOR BOARDS UP TO 32mm [1.25"] THICK, REINSTALL CAM LATCHES UPSIDE DOWN. . ROUTE NECESSARY CABLES
3. INSERT WALL MOUNT BASE	
 4. GENTLY SCREW CLOCKWISE 4 RETENTION SCREWS UNTIL CAM LATCHES RETAINT. Image: state of the state of the	
6. ATTACH BEZEL (MAGNETICALLY)	
by <i>Wall-Smart Ltd.</i> UNLESS OTHERWISE SPECIFIED: INFORMATION CONTAINE DIMENSIONS ARE IN MILLIMETERS REPRODUCED OR COPIED www.wall-smart.com Phone: (201) 205-2056 / info@wall-smart.com	C HEREIN IS PROPRIETARY AND MAY NOT BE USED, WITHOUT WRITTEN CONSENT OF WALL-SMART • SHEET 2/2