

Model: WS SB FOR Control4

Contemporary Lighting 1Gang

Family: WALL-SMART

DWG NO. 007-4-241-SPC

PRODUCT SPEC.

revision a

DATE 14/JULY/2021

Make Your Wall Smart

"WS SB FOR Contemporary Lighting 1Gang - Product description:

The "WS SB FOR Control4 Contemporary Lighting 1Gang" is an adapter for in-wall flush installation of a Control4 Contemporary Lighting 1Gang devices in solid board walls.

Model No.: 007-1-241

The "WS SB FOR Control4 Contemporary Lighting 1Gang" firmly mounts the device while allowing easy access, insertion and removal.

Key features and benefits:

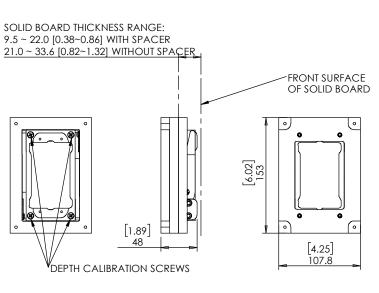
- Allows easy insertion and removal.
- Flush with the wall.
- Allows easy maintenance access.
- Includes depth calibration mechanism and a spacer.
- allowing installation in wide range of board thicknesses:
 With spacer: 9.5mm ~ 22.0mm [0.38" ~ 0.86"] thick.

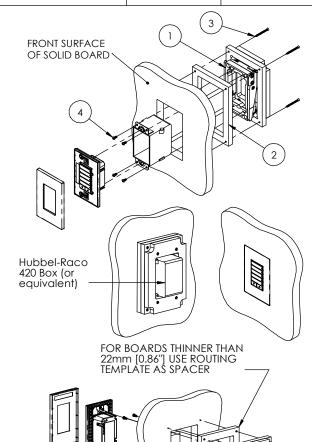
Without spacer 21.0mm ~ 33.6mm [0.82" ~ 1.32"] thick.

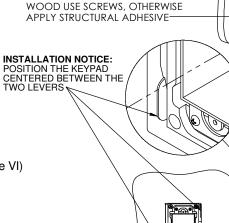
- Designed for the use with Control4 Contemporary Lighting 1Gang. (faceplate, devices and back box are not included)
- Use routing template as spacer.
- Installation kit contains:
 - 1. Wall adapter (x1)
 - 2. Routing template (x1)
 - 3. ST3x40 screws (x4)
 - 4. #6x5/16" Screws (x4)

Key properties:

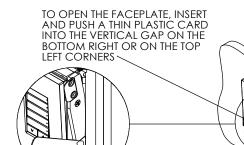
- Dimensions (W/H/D): 107.8mm (4.25")/ 153mm (6.02")/ 47.0mm (1.85")
- Power Supply: None (manual adapter).
- Weight: 0.35Kg, 0.77lbs.
- Material: Moisture resistant MDF (compliant with TSCA Title VI)







IN CASE OF INSTALLATION IN




by Wall-Smart Ltd.

UNLESS OTHERWISE SPECIFIED: DIMENSIONS ARE IN MILLIMETERS

INFORMATION CONTAINED HEREIN IS PROPRIETARY AND MAY NOT BE USED, REPRODUCED OR COPIED WITHOUT WRITTEN CONSENT OF WALL-SMART ©

www.wall-smart.com Phone: (201) 205-2056 / info@wall-smart.com



Model: WS SB FOR Control4 Contemporary Lighting 1Gang

Family: **WALL-SMART**

DWG NO. 007-4-241-SPC

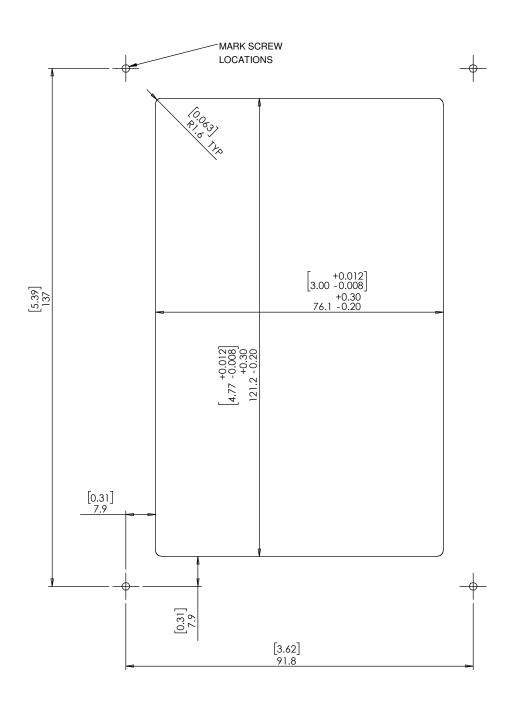
PRODUCT SPEC.

DATE 14/JULY/2021



CUTOUT ROUTING TEMPLATE 007-1-241

SCALE 1:1



PRINT THIS PAGE 1:1 SCALE