

007-1-238

INSTALLATION NOTICE:

POSITION THE KEYPAD

CENTRED BETWEEN THE

TWO LEVERS

INFORMATION CONTAINED HEREIN IS PROPRIETARY AND MAY NOT BE USED REPRODUCED OR COPIED WITHOUT WRITTEN CONSENT OF WALL-SMART

2



Hubbel-Raco 420 Box (or

equivalent)

Make Your Wall Smart

WS NC FOR Control4 Contemporary Lighting 2Gang - Product description:

The "WS NC FOR Control4 Contemporary Lighting 2Gang" is an adapter for in-wall flush installation of a Control4 Contemporary Lighting 2Gang devices. The "WS NC FOR Control4 Contemporary Lighting 2Gang" firmly mounts the device while allowing easy access, insertion and removal.

Key features and benefits:

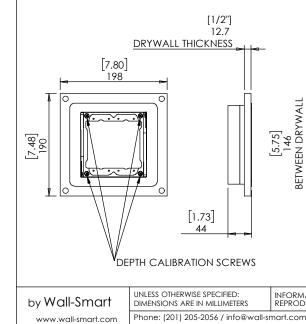
- Flush with the wall.
- Paintable with the wall paint in any color and texture.

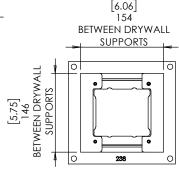
Model No.:

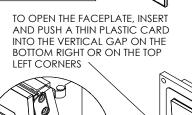
- Includes depth calibration mechanism.
- The adapter is supplied unpainted (To be painted after installation as part of the wall).
- Designed to be installed in ½" drywall. Installation of the Wall-Smart adapter is straight-forward. Installation process is similar to drywall construction procedures. Before installation, read Wall-Smart installation instruction 10-04-00101-INS in http://www.wallsmart.com/faq
- For installation in concrete/brick wall use "WS CONCRETE ADAPTER 192X200" P/N 100-1-397 (sold separately) according installation instruction 10-04-00103-INS in http://www.wall-smart.com/faq
- Designed for the use with Control4 Contemporary Lighting 2Gang. (faceplate, devices and back box are not included)
- Adapter kit contains:
 - 1. (X1) Wall adapter
 - 2. (X8) #6x5/16 screws

Key properties:

- Dimensions (W/H/D): 198mm (7.80")/ 190mm (7.48")/ 44mm (1.73").
- Power Supply: None (manual adapter).
- Weight: 0.6Kg, 1.32lbs.
- Material: Moisture resistant MDF (compliant with TSCA Title VI).
- To be installed in ½" drywall (for installation in 5/8" drywall use 1/8" shim pack P/N 10-01-067 (sold separately)).







•@•¥•

